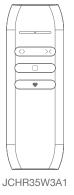

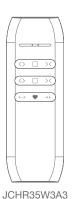
JCHR35W3A1/2/3/4


Remote Controller User Manual

01 Product Info



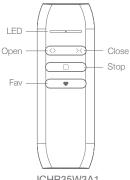




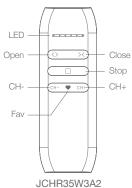


02 Buttons

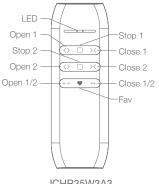
a.Front

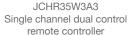


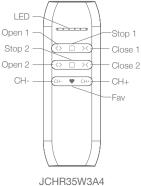




6-channel remote controller

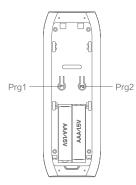






6-channel dual control remote controller

b.Back



03 Parameters(more info please refer to the nameplate)

Electricial Specification	Standard
Battery Type	AAA battery*2
Working Temperature	-10℃-50℃
Radio Frequency	433.92M±100KHz
Transmit Distance	>=30m indoor

04 Caution!



- 1. The transmitter should not be exposed to moisture or impact, so as not to affect its life
- During use, when the remote control distance is significantly shorter or less sensitive, please check whether the battery needs to be replaced.
- 3. When the battery voltage is too low, orange LED flickers when you press button, indicating to replace battery.
- 4.Pls properly dispose of used batteries according to the local garbage classification and recycling policy.

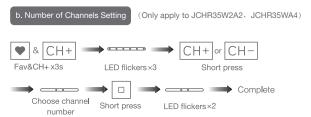
05 Instruction

a. Prohibit Dual-key Operation



2 Repeat the above, dual-key operation activated

Note: When dual-key operation prohibited, these programming setting functions are not allowed, such as limits setting.



Note: When all LEDs are lit, that is channel 0 (All channels move together).

c. For other operations, pls refer to the motor user manual